Hollow Shaft Steel

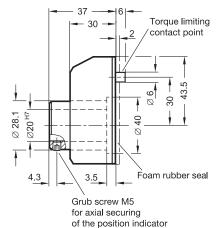
GN 953.2

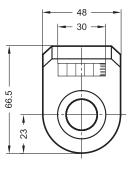
Hollow Shaft Stainless Steel

Position Indicators

5 Digits, Digital Indication, Mechanical Counter







01457

Elesa Original design DD52R / DD52R.SST



Display position

AN On the chamfer, above AR On the chamfer, below

FN In the front, above

FR In the front, below

Counting direction

- R Digits ascending clockwise
- L Digits ascending anti-clockwise

Display position









Counting direction







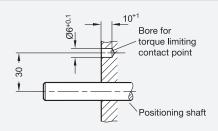
Counter Indication after one	spindle revolution				
00000	0000	00000	00000	Corresponds to thread pitch	Max. revolutions per minute
00005	0000.5	000.05	00.005	0,5	1500
00010	0001.0	000.10	00.010	1	1500
00015	0001.5	000.15	00.015	1	1500
00020	0002.0	000.20	00.020	2	1250
00025	0002.5	000.25	00.025	2,5	1000
00030	0003.0	000.30	00.030	3	830
00040*	0004.0*	000.40*	00.040	4	625
00050	0005.0	000.50	00.050	5	500
00060	0006.0	000.60	00.060	6	415
08000	0.8000	08.000	080.00	8	315
00100	0010.0	001.00	00.100	10	250



Mounting instructions and accessories

When mounting the position indicator, an appropriately situated mounting hole is required for the torque support.

If the position indicator is used with smaller shaft diameters, the hollow shaft diameter \emptyset 20 H7 can be reduced with adapter bushings GN 952.1 (\rightarrow Page XYZ).



Adapter bushing GN 952.1

Clamping plates GN 953.7 (→ *Page XYZ*) can be used to clamp spindles after adjustment to secure them against independent or accidental turning.

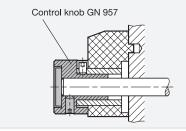
If reduction is desired in addition to installation of a control knob, **control knobs GN 957** (\rightarrow *Page XYZ*) are available, which combine both functions in a single element.



OR

GR

SG



Specification

Housing

- Plastic, polyamide (PA)
 Color
- Orange, RAL 2004, shiny finish
- Gray, RAL 7035, shiny finish
- Black-gray, RAL 7021, shiny finish
- Operating temperature 0 °C to +80 °C
- · Oil and solvent resistant

Sight glass

Plastic, polyamide (PA-T), transparent

Counter

- · Digits white
- Pre-decimal positions highlighted black
- Decimal positions highlighted red with additional scale

GN 953

- Hollow shaft
 Steel, blackened
 Sealed with an O-ring
- Grub screw DIN 916
- Steel, blackened

GN 953.2

- Hollow shaft
- Stainless steel AISI 303 Sealed with an O-ring
- Grub screw DIN 916
 Stainless steel

RoHS

On request

Other counter indication

Position indicators GN 953 / GN 953.2 have a directly driven counter with digital position indication. The digits are easy to read and appear enlarged due to the magnifying effect of the viewing window.

Both housing sections are ultrasonically welded, making the housing particularly stable and compact. The foam rubber seal prevents the transmission of vibration to the counter and serves as a seal.

Technical Information	Page
Further information for position indicators	QVX
ISO Fundamental Tolerances	QVX
Plastic Characteristics	QVX
Stainless Steel Characteristics	QVX

Accessory

GN 952.1 Adapter Bushings	QVX
GN 953.1 Spacer Plate	QVX
GN 953.7 Clamping Plates	QVX
GN 957 Control Knobs	QVX
GN 957.1 Control Knobs	QVX

How to order (Hollow shaft steel)	1	Counter
	2	Display position
0 0 0 0	3	Counting direction
GN 953-0005.0-AN-R-GR		Color

How to order (Hollow shaft stainless steel)	

		_	•
GN 953.2	-0002.	5-FN-	L-SG

1	Counter
2	Display position
3	Counting direction
4	Color

2 3 4

۲ò